

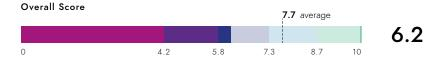
2023 EDITION RESULTS



Wroclaw University of Economics and Business

www.positiveimpactrating.org

LEVEL 3 PROGRESSING



Average = the average result of all schools participating in the PIR 2023 Edition

PARTICIPATION RATE

54

48

102/100 min.

Students Undergrad.

Students Graduates

Total Respondents

Using 100 responses as a cut-off point to include a school in the rating strengthens the reliability and validity of the data and results. Some exceptions are made for smaller schools or those with only graduate cohorts.

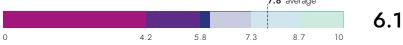
STATISTICAL ANALYSIS | Overall Score

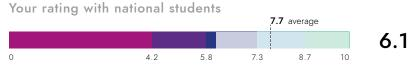


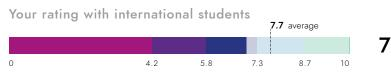










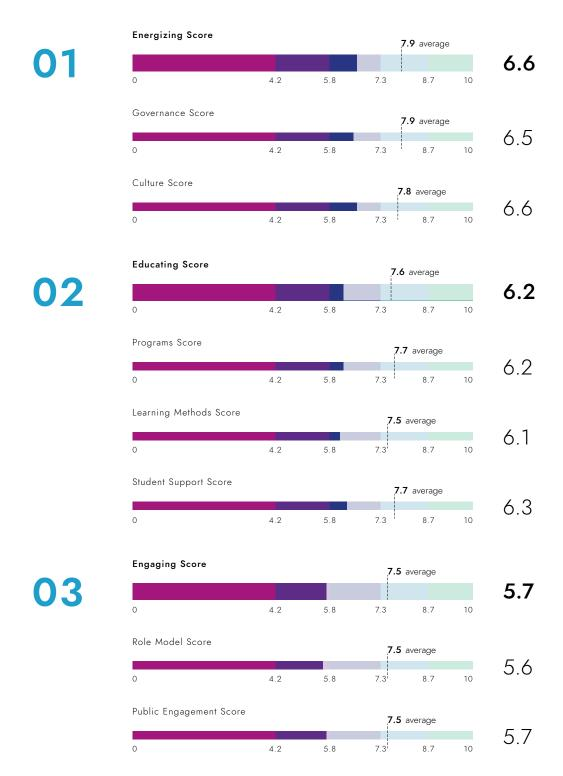




The PIR levels were defined using a decreasing size of a level on the 10 point scale, to express an increasing challenge to reach higher levels. The end point for level 1 was chosen by using the lowest score achieved by a school. The characterizations of the different levels refer to the developmental stage of the business school.

PIR AREAS & DIMENSIONS

Your Positive Impact Rating broken down



What can you do now?

- 1. Visit your PIR Dashboard at www.pirdashboard.org/login to view more data and analyse the full results
- **2. Analyze your school's results** and share your conclusions widely with students and student organizations
- **3. Arrange a meeting** between engaged staff and students to plan actions for change